# **PRODUCTION TABLES AND CARTS**

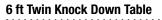
## **ELECTRIC AND GAS GIANT – PEDESTAL-STYLE KETTLE**

If high volume backroom production is what you need, simply install the pedestal kettle onto one of our knockdown tables. Match the kettle size with the perfect table for your operation. Expand your product line to include savory, as well as candy and caramel-coated popcorn. An optional blower fan can be added to the table that aids in cooling sugar-coated popcorn; making it ideal for producing caramel corn and kettle corn. Tables come in 3.5, 4.5, 6 and 6 ft Twin-size widths.







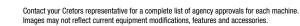


• Two shelves for installation of either two pedestal poppers or combination pedestal popper and caramelizer

#### **G60 Four-Wheel Cart**

This rugged four-wheel cart with stainless-steel receiving bin, when combined with the gas-powered 60 oz Giant, is perfect for events, street fairs, large venue fests and other locations where high-volume popcorn mobility is required. Built for gas poppers.

- Side support holds gas tank
- Storage area for supplies
- Durable powder-coated finish
- Shown with optional canopy





**G12 Two-Wheel Cart** 

Welded wagon base
Durable powder-coated finish
Accomodates 12 oz gas popper
Side support for gas tank

Our two-wheel cart with stainless-steel

receiving bin, when combined with the gas

powered 12 oz Giant, is perfect for special

events, local community fests and other

locations where mobility is required.



C. CRETORS AND COMPANY 176 Mittel Drive, Wood Dale, IL 60191 MAIN 847.616.6900 FAX 847. 616-6970 WWW.cretors.com

# **ELECTRIC AND GAS GIANT – PEDESTAL STYLE POPPERS**

It's not just how much corn you pop, it's how well you pop it. That's the philosophy behind our high-volume Giant Poppers, which let you pop anywhere from a small amount to a mountain of popcorn. These Cretors poppers are designed as compatible components in your production system. Designed to operate efficiently behind the scenes or up front, they're ideal for theaters, shopping malls, stadiums and arenas.

Our Giant Poppers are designed to work with three distinct cabinet configurations: Open Top President, Enclosed Top President, and President without top. The poppers can be built directly into custom millwork and are available in gas or electric power.

#### Electric Giant Pedestal Popper

#### ·····

- 20, 32, 48, and 60 oz kettles
- Digital readout ensures accurate temperature settings and readings
- Cycling pilot light
- · Lighted rocker switches





#### Cretors Exclusive One-Piece Kettle design with Direct Oil Feed

Our ingenuity sets us apart. Our distinct kettle design addresses several issues found in the field with Cretors exclusive solutions.

- Direct inject oil feed delivers oil directly inside the kettle, preventing messy exterior oil drips and spills
- Kettle cover comes apart easily with tab and pin design for easy cleaning
- Welded raised pan center prevents oil leakage into the motor

#### **Gas Giant Pedestal Popper**

The unique enclosed burner collar keeps the flame contained and positioned directly under the bottom of the kettle, increasing heat efficiency and channels hot exhaust.

- 12, 32, and 60 oz kettles
- Propane or natural gas
- Safety pilot automatically cuts off gas if pilot burner goes out (32 and 60 oz only)
- Electric direct drive motor
- Requires small amount of electrical power (contact your Cretors representative for further details)
- Lighted rocker switches

## Easy-to-read controls

### 60 oz features:

- · Exhaust vent located on back of kettle
- Digital readout ensures accurate temperature settings and readings
- A safety off switch automatically turns off burner flame when the kettle is lifted for dumping. The flame automatically relights when the kettle is placed back into the cooking position
- · Cycling pilot light with digital temperature controller

Contact your Cretors representative for a complete list of agency approvals for each machine. Images may not reflect current equipment modifications, features and accessories.





C. CRETORS AND COMPANY 176 Mittel Drive, Wood Dale, IL 60191 MAIN 847.616.6900 FAX 847. 616-6970 www.cretors.com

## **PRODUCTION TABLE KEY FEATURES**

- Rust proof stainless-steel construction
- Accepts both electric and gas poppers
- Digital temperature controller
- 50 lb corn bin
- Available in 3.5, 4.5, 6, and 6 ft twin sizes

## **PRODUCTION TABLE OPTIONS**

- Dual control and kettle dump
- · Second shelf can be added for second popper or caramelizer
- Right hand or left hand operation
- Twin cooling bin with fan
- Corn guard chute
- 100 lb corn bin
- Pump caddy
- Salt/sugar switch
- Patented One-Pop
- Patented One-Pop with cycle counter

#### Patented One-Pop control/One-Pop control with cycle counter

- This patented safety feature will bring you peace of mind! It not only saves energy, but it reduces the chances of a grease fire in your home theatre, grocery store, car dealer, hotel or anywhere else you pop. It's the safest machine on the market. With the push of a button the kettle will heat, pop a batch of corn, and turn itself off after one popping cycle, not allowing an unattended kettle of popped corn to catch fire if forgotten.
- Counter option will count the number of popping cycles the popper has performed, ideal when the number of popping cycles needs to be recorded. It's perfect for profit-sharing programs or calculating corn usage.

#### Salt/sugar switch

With a single switch, change between the higher temperature of salted corn production and the lower temperature needed for sugar corn, kettle or glazed popcorn production. Amount of oil dispensed is also automatically adjusted.

#### Stainless-steel kettle

- Stainless-steel durability is built directly into the kettle and will never rust.
- Stainless steel is superior to other surfaces and is not damaged by carbon remover or kettle cleaner.
- It provides improved heat transfer technology, which evenly heats the bottom of the kettle and creates a more uniform popping surface temperature that heats up quickly to maximize corn expansion.

## **GIANT PEDESTAL POPPER KEY FEATURES**

- Nickel plated all-steel kettle (G12 only)
- One-piece kettle design
- Direct oil feed (60 oz only)
- Direct drive motor
- Stainless-steel pedestal
- Digital temperature controller (60 oz only)
- Controls located on pedestal for efficient operation
- Available in either left hand or right hand dump

### **GIANT PEDESTAL POPPER OPTIONS**

- Stainless-steel pan (32 and 60 oz gas)
- · Salt/sugar switch
- Patented One-Pop control
- Patented One-Pop control with cycle counter

#### Patented One-Pop Control



Salt/sugar Switch





# **OIL PUMPS, HEATERS AND WARMERS**

The stainless-steel design of our oil pumps, heaters and warmers make them simple to use. Cretors offers three styles of oil pumps: The Bag-in-Box (BIB) Oil Pump, the Self Contained Automatic Bucket Pump and the Box Pump. Ideal for movie theaters, concession stands, restaurants, gourmet popcorn stores, and self-serve applications.



#### The Original Automatic Bag-in-Box (BIB) Oil Pump

Cretors first brought this innovation to concession stands based on a customer request for a pump that was easier to use and keep clean. The robust gear pump will ensure extended-term pump life.

- Heated shelf holds and warms two 35 lb boxes of popping oil
- Electronic timer provides accurate portion control when used in a popcorn machine.
- Heated oil tubes available for coconut oil
- Front or rear oil line (optional)
- Remote control switch
- Cabinet heater blower
- for use with coconut oil (optional)



#### Bag-in-Box (BIB) Short Oil Pump

This single-shelf pump is perfect for situations when the double-shelf BIB Oil Pump is not practical due to space limitations.

• Heated shelf holds and warms one 35 lb box of popping oil



#### A self-contained BIB oil pump with independent power cord provides compact oil delivery. This pump automatically delivers the proper amount of oil to the kettle with the push of a button. Magnets allow the pump to be placed anywhere in the machine. For liquid oils only.



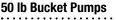
## Bag-in-Box (BIB) Backroom Warmer

Melting and maintaining popping oil at the proper temperature takes time. The BIB Backroom Warmer stores and liquefies four standard sized boxes on heated shelf decks, ensuring you have the popping oil you need when you need it.

- Holds and warms four 35 lb boxes of oil
- Heated shelf decks melt and maintain product for immediate use
- Can be used to heat other BIB items, such as cheese or topping
- Two-shelf warmer also available

Contact your Cretors representative for a complete list of agency approvals for each machine. Images may not reflect current equipment modifications, features and accessories.





- Self-Contained Bucket Pump for use with Profiteer and T-3000 Plus models
- Automatic Bucket Pump for use with all large poppers that are electrically wired for a pump
- Automatic portion control heats, measures and delivers oil to kettle.
- Rugged cast aluminum heating element
- Electronic 30-minute heat timer
- Use with 50 lb oil pail



#### **Heated Oil Pail Step**

The Oil Pail Step makes it easy to slide a 50 lb pail of coconut oil into the base of your Cretors popcorn machine without spillage. Our step features a passive low-wattage heater to liquefy your reserve pail of coconut oil for an easy switch over to a fresh pail when needed.



Hot Rod is the fastest, most economical way to melt solidified coconut oil in a pail. Rugged construction allows it to be forced into cold, hard oil. Insert the heating element directly into a pail of coconut oil, plug in and allow the heat to gently melt the oil for popper use.

your Cretors representative for a complete list of agency approvals for each n

## **POPPING SUPPLIES**



#### **Butterfly Popcorn**

- 50 lb bag
- · Good for theaters
- PART #14228



Mushroom Popcorn

- 50 lb bag
- · Good for caramel corn
- PART #14227



Portion Pack available in 6 oz, 8 oz, 12 oz

- 6 oz PK 36 PART #9820
- 8 oz PK 24 PART #9827
- 12 oz PK 28 PART #9830
- 50 lb Bulk Box PART #18778-BULK

**Gourmet Salt** 

· Butter flavored

• PART #97940

• Part #9795

**Maize Glaze** 

• 2 lb bag, 12 bags per case

Also available in 50 lb bulk box

Salt for Popcorn



#### **Eco Bags**

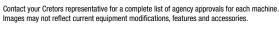
- 1½ oz PK 1000 PART #12964
- 2½ oz PK 500 PART #12967
- 4 oz PK 500 PART #12968
- 5 oz PK 500 PART #12969

# Support Our Troops Bag

- 21/2 oz PK500
- PART #12967-USA











C. CRETORS AND COMPANY 176 Mittel Drive, Wood Dale, IL 60191 MAIN 847.616.6900 FAX 847. 616-6970 WWW.cretors.com

PRODUCTION TABLES AND CARTS 5.16



Cretors

C. CRETORS AND COMPANY 176 Mittel Drive, Wood Dale, IL 60191 MAIN 847.616.6900 FAX 847. 616-6970 www.cretors.com

| PRODUCTION T   | JULI    |          | ELECTRICAL            |              |                |                  |        | NE DIMEN |        |        | DIMENS |        | Ship<br>Weigh |
|--|---------|----------|-----------------------|--------------|----------------|------------------|--------|----------|--------|--------|--------|--------|---------------|
| MACHINE  | KETTLE  | SERVINGS | * VOLTAGE             | WATTS        | BTU            | NEMA             | LENGTH | WIDTH    | HEIGHT | LENGTH | WIDTH  | HEIGHT | lb            |
| 12 oz Giant  |         |          |                       |              |                |                  |        |          |        |        |        |        |               |
| Giant Propane/Natural                                    | 12 oz   | 240      | 120V/60HZ             | 100          | 13,000         | 5-15             | 12.00  | 14.00    | 24.00  | 15.00  | 16.00  | 25.00  | 29            |
| Gas Giant Propane<br>with 12V Battery                    | 12 oz   | 240      | 12V DC                | 100          | 13,000         | -                | 12.00  | 14.00    | 24.00  | 15.00  | 16.00  | 25.00  | 29            |
| Gas Popper on Cart                                       | 12 oz   | 240      | 12V DC                | 100          | 13,000         | -                | 18.00  | 44.00    | 56.00  | 28.00  | 47.00  | 61.00  | 185           |
| 20 oz Giant  |         |          |                       |              |                |                  |        |          |        |        |        |        |               |
| Electric Giant & OEM Popper                              | 20 oz   | 400      | 120/208-120/240V/60HZ | 3800         | -              | L14-30           | 10.50  | 10.50    | 27.50  | 25.00  | 28.00  | 35.00  | 100           |
| Electric Giant<br>on Knock Down Table 3.5'               | 20 oz   | 400      | 120/208-120/240V/60HZ | 3800         | -              | L14-30           | 33.50  | 42.00    | 61.00  | 39.00  | 48.80  | 66.00  | 270           |
| Electric Giant<br>on Knock Down Table 4.5'               | 20 oz   | 400      | 120/208-120/240V/60HZ | 3800         | -              | L14-30           | 30.50  | 53.00    | 61.50  | 39.00  | 57.60  | 66.00  | 300           |
| Electric Giant<br>on Knock Down Table 6'                 | 20 oz   | 400      | 120/208-120/240V/60HZ | 3800         | -              | L14-30           | 33.25  | 68.50    | 61.50  | 39.00  | 77.00  | 66.00  | 390           |
| Electric Giant<br>on Knock Down Table 6' Twin            | 2x20 oz | 800      | 120/208-120/240V/60HZ | 3800<br>3800 | -              | L14-30<br>L14-30 | 33.25  | 79.50    | 61.50  | 39.00  | 87.00  | 67.00  | 565           |
| 32 oz Giant  |         |          |                       |              |                |                  |        |          |        |        |        |        |               |
| Electric Giant & OEM Popper                              | 32 oz   | 640      | 120/208-120/240V/60HZ | 5200         | -              | L14-30           | 18.00  | 23.00    | 32.50  | 25.00  | 28.00  | 35.00  | 116           |
| Gas Giant Propane/Natural*<br>Equipped for Pump          | 32 oz   | 640      | 120V/60HZ             | 160          | 31,000         | 5-15             | 24.50  | 18.75    | 32.00  | 25.00  | 27.00  | 34.50  | 104           |
| Electric Giant<br>on Knock Down Table 3.5'               | 32 oz   | 640      | 120/208-120/240V/60HZ | 5200         | -              | 14-50            | 33.50  | 42.00    | 61.00  | 39.00  | 48.00  | 66.00  | 270           |
| Electric Giant<br>on Knock Down Table 4.5'               | 32 oz   | 640      | 120/208-120/240V/60HZ | 5200         | -              | 14-50            | 30.50  | 53.00    | 61.50  | 39.00  | 57.50  | 65.00  | 300           |
| Electric Giant<br>on Knock Down Table 6'                 | 32 oz   | 640      | 120/208-120/240V/60HZ | 5200         | -              | 14-50            | 33.25  | 70.00    | 61.50  | 39.00  | 77.00  | 68.00  | 390           |
| Electric Giant<br>on Knock Down Table 6' Twin            | 2x32 oz | 1280     | 120/208-120/240V/60HZ | 5200<br>5200 | -              | 14-50            | 33.25  | 81.00    | 61.50  | 37.00  | 87.00  | 66.00  | 565           |
| Gas Giant Propane/Natural<br>on Knock Down Table 3.5'    | 32 oz   | 640      | 120V/60HZ             | 160          | 3,100          | 5-15             | 33.50  | 47.00    | 61.00  | 39.00  | 50.50  | 66.00  | 286           |
| Gas Giant Propane/Natural<br>on Knock Down Table 4.5'    | 32 oz   | 640      | 120V/60HZ             | 160          | 3,100          | 5-15             | 30.50  | 58.00    | 61.50  | 39.00  | 57.50  | 65.00  | 365           |
| Gas Giant Propane/Natural<br>on Knock Down Table 6'      | 32 oz   | 640      | 120V/60HZ             | 160          | 3,100          | 5-15             | 33.25  | 72.00    | 61.50  | 39.00  | 80.00  | 65.00  | 365           |
| Gas Giant Propane/Natural<br>on Knock Down Table 6' Twin | 2x32 oz | 1280     | 120V/60HZ             | 160<br>160   | 3,100<br>3,100 | 5-15<br>5-15     | 33.55  | 102.00   | 61.50  | 39.00  | 104.50 | 68.00  | 550           |



Contact your Cretors representative for a complete list of agency approvals for each machine. Images may not reflect current equipment modifications, features and accessories.



C. CRETORS AND COMPANY 176 Mittel Drive, Wood Dale, IL 60191 | MAIN 847.616.6900 | FAX 847. 616-6970 | www.cretors.com

PRODUCTION TABLES AND CARTS 5.16

| PRODUCTION T   | ABLE       | ES A     | ND CARTS -            | PE           | DES              | TAL                          | -STY   | LE P  | <b>OPPI</b>               | E <b>R</b> No | RTH AN | <b>MERICA</b>  |     |
|--|------------|----------|-----------------------|--------------|------------------|------------------------------|--------|-------|---------------------------|---------------|--------|----------------|-----|
|  | ELECTRICAL |          |                       |              |                  | MACHINE DIMENSIONS<br>INCHES |        |       | SHIP DIMENSIONS<br>INCHES |               |        | ship<br>Weight |     |
| MACHINE  | KETTLE     | SERVINGS | * VOLTAGE             | WATTS        | BTU              | NEMA                         | LENGTH | WIDTH | HEIGHT                    | LENGTH        | WIDTH  | HEIGHT         | lb  |
| 48 oz Giant  |            |          |                       |              |                  |                              |        |       |                           |               |        |                |     |
| Giant & OEM Popper                                       | 48 oz      | 960      | 120/208-120/240V/60HZ | 6800         | -                | 14-50                        | 18.00  | 23.00 | 32.50                     | 25.00         | 28.00  | 35.00          | 116 |
| Electric Giant<br>on Knock Down Table 4.5'               | 48 oz      | 960      | 120/208-120/240V/60HZ | 6800         | -                | 14-50                        | 30.50  | 53.00 | 61.50                     | 39.00         | 57.60  | 65.00          | 300 |
| Electric Giant<br>on Knock Down Table 6'                 | 48 oz      | 960      | 120/208-120/240V/60HZ | 6800         | -                | 14-50                        | 33.25  | 70.00 | 61.50                     | 39.00         | 77.00  | 68.00          | 390 |
| Electric Giant<br>on Knock Down Table 6' Twin            | 2x48 oz    | 1920     | 120/208-120/240V/60HZ | 6800<br>6800 | -                | 14-50<br>14-50               | 33.25  | 81.00 | 61.50                     | 37.00         | 87.00  | 66.00          | 565 |
| 60 oz Giant  |            |          |                       |              |                  |                              | 1      |       |                           |               |        |                |     |
| Giant & OEM Popper                                       | 60 oz      | 1200     | 120/208-120/240V/60HZ | 6800         | -                | 14-50                        | 18.00  | 23.00 | 32.50                     | 25.00         | 28.00  | 35.00          | 116 |
| Gas Giant Propane/Natural<br>*Equipped for Pump          | 60 oz      | 1200     | 120V/60HZ             | 160          | 50,000           | 5-15                         | 21.25  | 21.00 | 33.00                     | 25.00         | 27.00  | 34.50          | 115 |
| Electric Giant<br>on Knock Down Table 3.5'               | 60 oz      | 1200     | 120/208-120/240V/60HZ | 6800         | -                | 14-50                        | 33.50  | 42.00 | 61.00                     | 39.00         | 48.00  | 66.00          | 270 |
| Electric Giant<br>on Knock Down Table 4.5'               | 60 oz      | 1200     | 120/208-120/240V/60HZ | 6800         | -                | 14-50                        | 30.50  | 53.00 | 61.50                     | 39.00         | 57.00  | 65.00          | 300 |
| Electric Giant<br>on Knock Down Table 6'                 | 60 oz      | 1200     | 120/208-120/240V/60HZ | 6800         | -                | 14-50                        | 33.25  | 69.50 | 61.50                     | 39.00         | 77.00  | 68.00          | 391 |
| Electric Giant<br>on Knock Down Table 6' Twin            | 2x60 oz    | 2400     | 120/208-120/240V/60HZ | 6800<br>6800 | -                | 14-50<br>14-50               | 33.50  | 81.00 | 61.50                     | 37.00         | 85.00  | 66.50          | 565 |
| Gas Giant Propane/Natural<br>on Knock Down Table3.5'     | 60 oz      | 1200     | 120V/60HZ             | 160          | 50,000           | 5-15                         | 33.25  | 47.00 | 62.00                     | 39.00         | 53.50  | 66.00          | 286 |
| Gas Giant Propane/Natural<br>on Knock Down Table 6'      | 60 oz      | 1200     | 120V/60HZ             | 160          | 50,000           | 5-15                         | 33.25  | 72.00 | 61.50                     | 39.00         | 77.00  | 69.00          | 365 |
| Gas Giant Propane/Natural<br>on Knock Down Table 6' Twin | 2x60 oz    | 2400     | 120V/60HZ             | 160<br>160   | 50,000<br>50,000 |                              | 33.25  | 92.00 | 63.00                     | 39.00         | 96.00  | 70.00          | 587 |

\* 1 oz servings per hour

• Contact Cretors for details

All Twin Poppers will have two power cords unless requesting 3-phase.

Call for 3-phase supply on Twin Poppers.

Wattages are split between two power cords on twin units.

All total machine watts include the pump watts.

OEM Poppers are designed with an extra set of switches that control other cabinet features (fan and lights).

All Giant poppers available in left hand or right hand dump.

Add 433 watts for Ventless Hood options.

Contact Cretors for machine agency approval listings.





| OIL PUMPS, HEATERS  | IL PUMPS, HEATERS AND WARMERS NORTH AMERICA |       |      |                              |        |       |                           |        |       |                |    |
|---|---|-------|------|------------------------------|--------|-------|---------------------------|--------|-------|----------------|----|
|   | ELECTRICAL                                  |       |      | MACHINE DIMENSIONS<br>INCHES |        |       | SHIP DIMENSIONS<br>INCHES |        |       | ship<br>Weight |    |
| MACHINE   | VOLTAGE                                     | WATTS | AMPS | NEMA                         | LENGTH | WIDTH | HEIGHT                    | LENGTH | WIDTH | HEIGHT         | lb |
| 7700 Automatic Bucket Pump, remote control                      | 120V/60HZ                                   | 700   | 5.8  | -                            | 22.00  | 13.00 | 13.00                     | 25.00  | 15.00 | 15.00          | 20 |
| 7700 Automatic Bucket Pump, self contained (use with Profiteer) | 120V/60HZ                                   | 700   | 5.8  | 5-15                         | 22.00  | 13.00 | 13.00                     | 25.00  | 15.00 | 15.00          | 20 |
| 7700 Automatic Bucket Salt/Sugar Pump                           | 120V/60HZ                                   | 700   | 5.8  | -                            | 22.00  | 13.00 | 13.00                     | 25.00  | 15.00 | 15.00          | 20 |
| Hot Rod   | 120V/60HZ                                   | 400   | 3.3  | 5-15                         | 2.50   | 23.50 | 2.25                      | 4.00   | 24.00 | 2.50           | 4  |
| Bag-in-Box Pump with side oil line                              | 120V/60HZ                                   | 250   | 2.1  | -                            | 18.00  | 13.75 | 16.50                     | 22.00  | 17.25 | 20.00          | 37 |
| Bag-in-Box Pump Heated with side oil line                       | 120V/60HZ                                   | 250   | 2.1  | -                            | 18.00  | 13.75 | 16.50                     | 22.00  | 17.25 | 20.00          | 35 |
| Bag-in-Box Pump<br>Heated with front/rear discharge             | 120V/60HZ                                   | 250   | 2.1  | -                            | 18.00  | 13.75 | 16.50                     | 22.00  | 17.25 | 19.00          | 35 |
| Bag-in-Box Salt/Sugar Pump<br>with Side oil line                | 120V/60HZ                                   | 250   | 2.1  | -                            | 18.00  | 13.75 | 16.50                     | 22.00  | 17.25 | 19.00          | 35 |
| Bag-in-Box Backroom Warmer<br>Heated 4 shelf unit               | 120V/60HZ                                   | 180   | 1.5  | 5-15                         | 17.00  | 16.00 | 49.50                     | 20.00  | 20.00 | 51.00          | 74 |

Contact Cretors for machine agency approval listings.





|  |          |           | ELECTRICAL |              |                |        | INE DIME |        |        | P DIMENS |        | Ship<br>Weigh |
|--|----------|-----------|------------|--------------|----------------|--------|----------|--------|--------|----------|--------|---------------|
| MACHINE  | KETTLE S | SERVINGS* | VOLTAGE    | WATTS        | BTU            | LENGTH | WIDTH    | HEIGHT | LENGTH | WIDTH    | HEIGHT | kg            |
| 12 oz Giant  |          |           |            |              |                |        |          |        |        |          |        |               |
| Giant Propane/Natural                                    | 12 oz    | 240       | 230V/50HZ  | 100          | 13,000         | 30.48  | 35.56    | 60.96  | 38.10  | 40.64    | 63.50  | 13.05         |
| Gas Giant Propane<br>with 12V Battery                    | 12 oz    | 240       | 12VDC      | 100          | 13,000         | 30.48  | 35.56    | 60.96  | 38.10  | 40.64    | 63.50  | 13.05         |
| Gas Popper on Cart                                       | 12 oz    | 240       | 12VDC      | 100          | 13,000         | 45.72  | 111.76   | 142.24 | 71.12  | 119.38   | 154.94 | 83.25         |
| 20 oz Giant  |          |           |            |              | -              |        |          |        |        |          |        |               |
| Electric Giant & OEM Popper                              | 20 oz    | 400       | 230V/50HZ  | 3800         | -              | 26.67  | 26.67    | 69.85  | 63.50  | 71.12    | 88.90  | 45.00         |
| Electric Giant<br>on Knock Down Table 3.5'               | 20 oz    | 400       | 230V/50HZ  | 3800         | -              | 85.09  | 106.68   | 154.94 | 99.06  | 123.95   | 167.64 | 121.50        |
| Electric Giant<br>on Knock Down Table 4.5'               | 20 oz    | 400       | 230V/50HZ  | 3800         | -              | 77.47  | 134.62   | 156.21 | 99.06  | 146.30   | 167.64 | 135.0         |
| Electric Giant<br>on Knock Down Table 6'                 | 20 oz    | 400       | 230V/50HZ  | 3800         | -              | 84.46  | 173.99   | 156.21 | 99.06  | 195.58   | 167.64 | 175.5         |
| Electric Giant<br>on Knock Down Table 6' Twin            | 2x20 oz  | 800       | 230V/50HZ  | 3800<br>3800 | -              | 84.46  | 201.93   | 156.21 | 99.06  | 220.98   | 170.18 | 254.2         |
| 32 oz Giant  |          |           |            |              |                |        |          |        |        |          |        |               |
| Electric Giant & OEM Popper                              | 32 oz    | 640       | 230V/50HZ  | 5200         | -              | 45.72  | 58.42    | 82.55  | 63.50  | 71.12    | 88.90  | 52.20         |
| Gas Giant Propane/Natural<br>*Equipped for Pump          | 32 oz    | 640       | 230V/50HZ  | 160          | 31,000         | 62.23  | 47.63    | 81.28  | 63.50  | 68.58    | 87.63  | 46.80         |
| Electric Giant<br>on Knock Down Table 3.5'               | 32 oz    | 640       | 230V/50HZ  | 5200         | -              | 85.09  | 106.68   | 154.94 | 99.06  | 121.92   | 167.64 | 121.5         |
| Electric Giant<br>on Knock Down Table 4.5'               | 32 oz    | 640       | 230V/50HZ  | 5200         | -              | 77.47  | 134.62   | 156.21 | 99.06  | 146.05   | 165.10 | 135.0         |
| Electric Giant<br>on Knock Down Table 6'                 | 32 oz    | 640       | 230V/50HZ  | 5200         | -              | 84.46  | 177.80   | 156.21 | 99.06  | 195.58   | 172.72 | 175.5         |
| Electric Giant<br>on Knock Down Table 6' Twin            | 2x32 oz  | 1280      | 230V/50HZ  | 5200<br>5200 | -              | 84.46  | 205.74   | 156.21 | 93.98  | 220.98   | 167.64 | 254.2         |
| Gas Giant Propane/Natural<br>on Knock Down Table 3.5'    | 32 oz    | 640       | 230V/50HZ  | 160          | 3,100          | 85.09  | 119.38   | 154.94 | 99.06  | 128.27   | 167.64 | 128.7         |
| Gas Giant Propane/Natural<br>on Knock Down Table 4.5'    | 32 oz    | 640       | 230V/50HZ  | 160          | 3,100          | 77.47  | 147.32   | 156.21 | 99.06  | 146.05   | 165.10 | 164.2         |
| Gas Giant Propane/Natural<br>on Knock Down Table 6'      | 32 oz    | 640       | 230V/50HZ  | 160          | 3,100          | 84.46  | 182.88   | 156.21 | 99.06  | 203.20   | 165.10 | 164.2         |
| Gas Giant Propane/Natural<br>on Knock Down Table 6' Twin | 2x32 oz  | 1280      | 230V/50HZ  | 160<br>160   | 3,100<br>3,100 | 85.22  | 259.08   | 156.21 | 99.06  | 265.43   | 172.72 | 247.5         |



Contact your Cretors representative for a complete list of agency approvals for each machine. Images may not reflect current equipment modifications, features and accessories.



C. CRETORS AND COMPANY 176 Mittel Drive, Wood Dale, IL 60191 | MAIN 847.616.6900 | FAX 847. 616-6970 | WWW.cretors.com

PRODUCTION TABLES AND CARTS 5.16

| ELECTRICAL   |          |           |           |              |                  |        | MACHINE DIMENSIONS<br>CENTIMETERS |        |        | SHIP DIMENSIONS<br>CENTIMETERS |        |        |
|--|----------|-----------|-----------|--------------|------------------|--------|-----------------------------------|--------|--------|--------------------------------|--------|--------|
| MACHINE  | KETTLE S | SERVINGS* | VOLTAGE   | WATTS        | BTU              | LENGTH | WIDTH                             | HEIGHT | LENGTH | WIDTH                          | HEIGHT | kg     |
| 48 oz Giant  |          |           |           |              |                  |        |                                   |        |        |                                |        |        |
| Giant & OEM Popper                                       | 48 oz    | 960       | 230V/50HZ | 6800         | -                | 45.72  | 58.42                             | 82.55  | 63.50  | 71.12                          | 88.90  | 52.20  |
| Electric Giant<br>on Knock Down Table 3.5'               | 48 oz    | 960       | 230V/50HZ | 6800         | -                | 85.09  | 106.68                            | 154.94 | 99.06  | 121.92                         | 167.64 | 121.50 |
| Electric Giant<br>on Knock Down Table 4.5'               | 48 oz    | 960       | 230V/50HZ | 6800         | -                | 77.47  | 134.62                            | 156.21 | 99.06  | 146.30                         | 165.10 | 135.00 |
| Electric Giant<br>on Knock Down Table 6'                 | 48 oz    | 960       | 230V/50HZ | 6800         | -                | 84.46  | 177.80                            | 156.21 | 99.06  | 195.58                         | 172.72 | 175.50 |
| Electric Giant<br>on Knock Down Table 6' Twin            | 2x48 oz  | 1920      | 230V/50HZ | 6800<br>6800 | -                | 84.46  | 205.74                            | 156.21 | 93.98  | 220.98                         | 167.64 | 254.25 |
| 60 oz Giant  |          |           |           |              |                  |        |                                   |        |        |                                |        |        |
| Giant & OEM Popper                                       | 60 oz    | 1200      | 230V/50HZ | 6800         | -                | 45.72  | 58.42                             | 82.55  | 63.50  | 71.12                          | 88.90  | 52.20  |
| Gas Giant Propane/Natural<br>*Equipped for Pump          | 60 oz    | 1200      | 230V/50HZ | 160          | 50,000           | 53.98  | 53.34                             | 83.82  | 63.50  | 68.58                          | 87.63  | 51.75  |
| Electric Giant<br>on Knock Down Table 3.5'               | 60 oz    | 1200      | 230V/50HZ | 6800         | -                | 85.09  | 106.68                            | 154.94 | 99.06  | 121.92                         | 167.64 | 121.50 |
| Electric Giant<br>on Knock Down Table 4.5'               | 60 oz    | 1200      | 230V/50HZ | 6800         | -                | 77.47  | 134.62                            | 156.21 | 99.06  | 144.78                         | 165.10 | 135.00 |
| Electric Giant<br>on Knock Down Table 6'                 | 60 oz    | 1200      | 230V/50HZ | 6800         | -                | 84.46  | 176.53                            | 156.21 | 99.06  | 195.58                         | 172.72 | 175.95 |
| Electric Giant<br>on Knock Down Table 6' Twin            | 2x60 oz  | 2400      | 230V/50HZ | 6800<br>6800 | -                | 85.09  | 205.74                            | 156.21 | 93.98  | 215.90                         | 168.91 | 254.25 |
| Gas Giant Propane/Natural<br>on Knock Down Table 3.5'    | 60 oz    | 1200      | 230V/50HZ | 160          | 50,000           | 84.46  | 119.38                            | 157.48 | 99.06  | 135.89                         | 167.64 | 128.70 |
| Gas Giant Propane/Natural<br>on Knock Down Table 6'      | 60 oz    | 1200      | 230V/50HZ | 160          | 50,000           | 84.46  | 182.88                            | 156.21 | 99.06  | 195.58                         | 175.26 | 164.25 |
| Gas Giant Propane/Natural<br>on Knock Down Table 6' Twin | 2x60 oz  | 2400      | 230V/50HZ | 160<br>160   | 50,000<br>50,000 | 84.46  | 233.68                            | 160.02 | 99.06  | 243.84                         | 177.80 | 264.15 |

\* 1 oz servings per hour

• Contact Cretors for details

All Twin Poppers will have two power cords unless requesting 3-phase.

Call for 3-phase supply on Twin Poppers.

Wattages are split between two power cords on twin units.

All total machine watts include the pump watts.

OEM Poppers are designed with an extra set of switches that control other cabinet features (fan and lights).

All Giant poppers available in left hand or right hand dump.

Add 433 watts for Ventless Hood options.

Contact Cretors for machine agency approval listings.





| OIL PUMPS, HEATERS  | AND WAR   | MERS       | EXPORT | – CE | MARK                              | AVAIL | ABLE   |                                |       |        |                |
|---|-----------|------------|--------|------|-----------------------------------|-------|--------|--------------------------------|-------|--------|----------------|
|   |           | ELECTRICAL |        |      | MACHINE DIMENSIONS<br>CENTIMETERS |       |        | SHIP DIMENSIONS<br>CENTIMETERS |       |        | Ship<br>Weight |
| MACHINE   | VOLTAGE   | WATTS      | AMPS   |      | LENGTH                            | WIDTH | HEIGHT | LENGTH                         | WIDTH | HEIGHT | kg             |
| 7700 Automatic Bucket Pump, remote control                      | 230V/50HZ | 700        | 3      |      | 55.88                             | 33.02 | 33.02  | 63.50                          | 38.10 | 38.10  | 9.00           |
| 7700 Automatic Bucket Pump, self contained (use with Profiteer) | 230V/50HZ | 700        | 3      |      | 55.88                             | 33.02 | 33.02  | 63.50                          | 38.10 | 38.10  | 9.00           |
| 7700 Automatic Bucket Salt/Sugar Pump                           | 230V/50HZ | 700        | 3      |      | 55.88                             | 33.02 | 33.02  | 63.50                          | 38.10 | 38.10  | 9.00           |
| Hot Rod   | 230V/50HZ | 400        | 1.7    |      | 6.35                              | 59.69 | 5.72   | 10.16                          | 60.96 | 6.35   | 1.80           |
| Bag-in-Box Pump with side oil line                              | 230V/50HZ | 250        | 1.1    |      | 45.72                             | 34.93 | 41.91  | 55.88                          | 43.82 | 50.80  | 16.65          |
| Bag-in-Box Pump Heated with side oil line                       | 230V/50HZ | 250        | 1.1    |      | 45.72                             | 34.93 | 41.91  | 55.88                          | 43.82 | 50.80  | 15.75          |
| Bag-in-Box Pump<br>Heated with front/rear discharge             | 230V/50HZ | 250        | 1.1    |      | 45.72                             | 34.93 | 41.91  | 55.88                          | 43.82 | 48.26  | 15.75          |
| Bag-in-Box Salt/Sugar Pump<br>with Side oil line                | 230V/50HZ | 250        | 1.1    |      | 45.72                             | 34.93 | 41.91  | 55.88                          | 43.82 | 48.26  | 15.75          |
| Bag-in-Box Backroom Warmer<br>Heated 4 shelf unit               | 230V/50HZ | 180        | 8      |      | 43.18                             | 40.64 | 125.73 | 50.80                          | 50.80 | 129.54 | 33.30          |

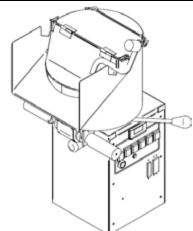
Contact Cretors for machine agency approval listings.







# Electric Giant 20oz - One Piece Kettle





|              |                               | $\checkmark$          |            |          |
|--------------|-------------------------------|-----------------------|------------|----------|
| Part Number  | Voltage; Metric V             | oltage                | Wattage    | Capacity |
| *EG20XXX-X-X | 60Hz: 120/208v; 12            | 20/240v               | 3800       | 20oz     |
| *EG20XXX-X-X | 50Hz: 1 Phase (230v); 3 Phase | (400v or 230/380v)    | 3800       | 567g     |
|              | NEMA Plug (North A            | America Only): L14-   | 30         |          |
|              | *Part Number determined b     | y voltage and feature | s selected |          |
|              |                               |                       |            |          |



# **53in Popping Stand**

